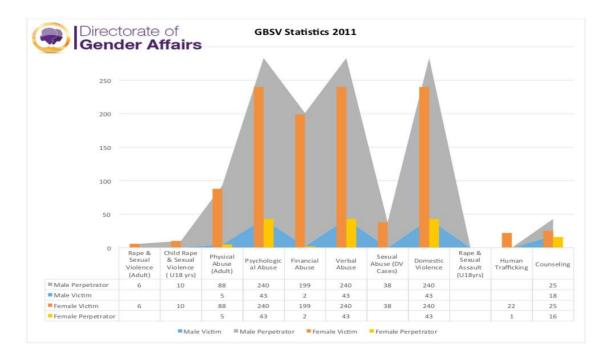
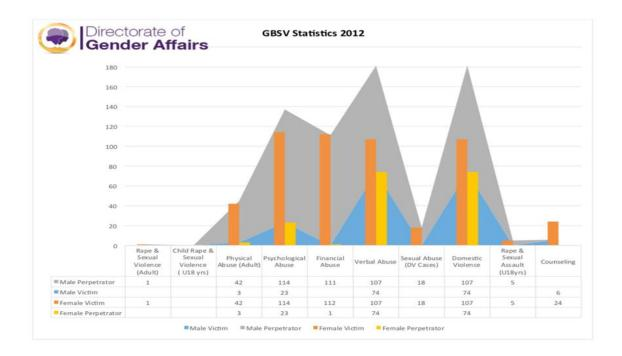
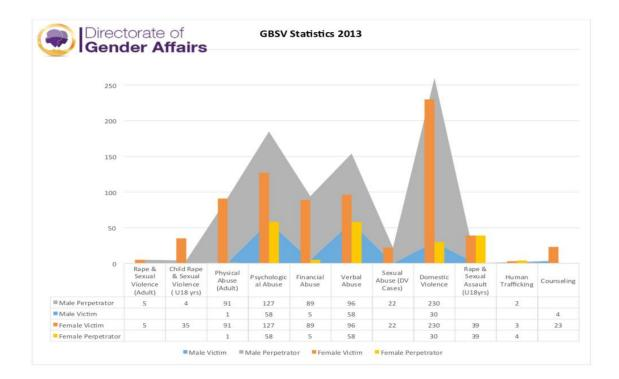
Replies of Antigua and Barbuda

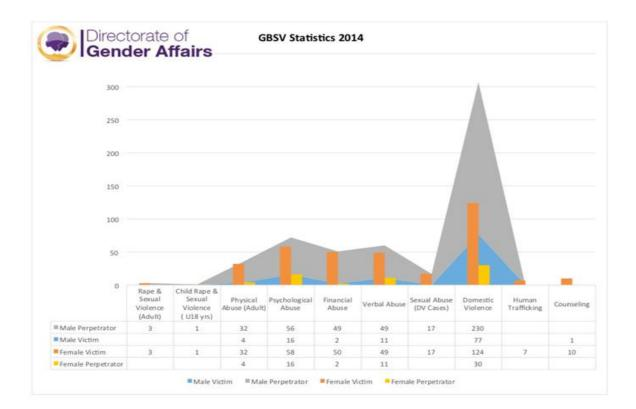
Annexes

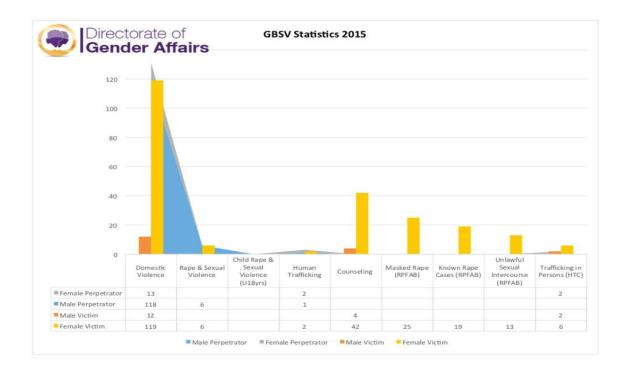
Annex A











Source: The Directorate of Gender Affairs

<u>CRIME STATISTICS 1995 - 2003</u> <u>Spreadsheet A</u>

CRIMES (OFFENCES)	1995	1996	1997	1998	1999	2000	2001	2002	2003	Total
RAPE & INCEDENTS OF	51	54	46	51	36	96	73	54	55	516
ASSAULT										

CRIME STATISTICS 2004-2014 Spreadsheet B

CRIMES	2004	2005	2006	2007	2008	2009	2010	2011	2012	2013	2014	Total
(OFFENCES)												
RAPE	22	22	17	30	46	32	8	16	21	18	27	259
ATT. RAPE	2	22	4	2	8	10	5	3	4	0	0	60
UNLAWFUL	17	0	26	22	7	5	0	2	2	0	0	81
CARNAL												
KNOWLEDGE												
UNLAWFUL	0	26	26	0	8	36	11	20	15	13	17	172
SEXUAL												
INTERCOURSE												
SERIOUS	0	0	0		0	5	1	3	15	7	11	42
INDECENCY												
INDECENT	17	16	26	14	12	14	12	11	11	11	13	157
ASSAULT												
INCEST	0	0	2	0	0	7	1	2	2	1	4	19
TOTAL:	58	86	101	68	81	109	38	57	70	50	72	790

CRIME STATISTICS 2008-2014 (ARRESTS)

Sr.	OFFENCES	2008	2009	2010	2011	2012	2013	2014	Total
No.									

1.	RAPE	2	13	4	3	2	1	4	29
2.	ATT. RAPE	2	1	1	0	1	0	0	5
3.	UNLAWFUL	9	5	1	2	0	0	0	17
	CARNAL								
	KNOWLEDGE								
4.	UNLAWFUL	5	11	17	14	19	0	9	75
	SEXUAL								
	INTERCOURSE								
5.	SERIOUS	8	14	5	4	5	1	1	38
	INDECENCY								
6.	INDECENT ASSAULT	4	11	5	0	6	4	1	30
7.	INCEST	1	0	1	0	1	0	0	4
	Total	31	55	34	23	34	6	15	198

Source: Royal Police Force of Antigua and Barbuda, Criminal Records Office.

Case Type	Indictments	Complainants Age Range	Accused Age Range	Guilty(G)/
Rape	19	1 y - 10y = 1	21 y - 30 y = 6	Trials - NG = 9
		11 y - 20 y = 7	31y - 40y = 4	Case withdrawn = 8
		21 y - 30 y = 7	41y - 50y = 5	Hung jury = 1
		31+ = 4	51y - 60y = 1	Nolle prosequi = 1
		NB – 6 were 16 years and younger	NB - no info for 3 perpetrators	
Sexual Intercourse With A Girl Under 16	15	11y – 20y = 15	11y -20y = 6	
		NB – all complainants were under 16 years	21 y - 30 y = 8	Guilty pleas = 9
		and not below 14 years	31y - 40y = 1	Case discontinued = 6
		jouro	41y - 50y = 2	
			NB multiple perpetrators in one case	
			*youngest perpetrator was 17 years	

				Outcomes
Case Type	Indictments	Complainants Age Range	Accused Age Range	Guilty(G)/
				Not Guilty(NG)
Sexual Intercourse With A Girl Under 14	12	11y - 20y = 12	11y -20y = 2	Guilty pleas = 7
		NB – all complainants were under 14 years	21 y - 30 y = 4	Case discontinued = 2
		and not below 12 years	31y - 40y = 2	Hung jury = 1
		jouro	51y - 60y = 3	Trials-G = 2
			NB, no info on file for one perpertrator	
			*youngest perpetrator was 17 years	
Sexual Intercourse With A Girl Under 12	1	11y – 20y = 1	21y – 30y = 1	Guilty plea = 1
		NB – complainant was under 12 years old	Ant	
Serious Indecency	14	1 y - 10y = 3	11y -20y = 2	Guilty pleas = 4
с л		11 y -20 y = 7	21 y - 30 y = 3	Case discontinued = 4
		içan -	31y - 40y = 4	Trials-G = 2
		31+ = 1		Trials-NG = 3
		NB – 9 complainants	51y - 60y = 1	Nolle prosequi = 1
		were 16 years and younger	NB no info on file for one	None prosequi - 1
		younger	perpetrator	
			*youngest perpetrator was 17 years	
Indecent Assault	10	1 y - 10y = 1	11y -20y = 4	Trials - G = 4
		11 y -20 y = 7	21 y - 30 y = 3	Trials-NG = 1
		21 y - 30 y = 2	31y - 40y = 1	Case withdrawn = 3
		NB – 6 complainants were 14 years and younger	41y - 50y = 2	Guilty pleas = 2
Others: Incest,	4	1 y – 10y = 1	11y -20y = 1	Incest – Guilty pleas = 2
Intercourse with Dependents and		11 y -20 y = 3	31y - 40y = 1	Nolle prosequi = 2
Stepchild		NB – all complainants were 16 years and	41y - 50y = 1	

Source: The Judicial Reform and Institutional Strengthening Project (JURIST) Study on the Progression of Sexual Offence Cases in the Justice System of Antigua and Barbuda.

Annex B

Trafficking in Persons Prevention Secretariat statistics January 1st 2015- September 30th 2018

Year	# of Cases Investigated	# and Sex of potential Trafficked Victim/s	Investigation Outcomes	Status of Investigation
2015	Ten (10)	Females = Six (6) Males = Four (4)	Six (6) Females – Possible victims of Trafficking. Return to country of Origin Information gathering for Five (5) females One (1) Female Trafficked in December 2015	Investigation closed – Law under review Exploiter charged - in 2016 awaiting prosecution - Case remains active- Contact is maintained through Overseas Country partner
			In transit to another country - Likely to be Trafficked. Limited Information provided due to language barrier.	Individuals returned to country of origin - Case Closed.
2016	4 (Four)	Female = Four (4)	Two (2) Female reports. Inconclusive. Individual return to country of origin. Two (2) Females were Trafficked but refused to cooperate	Case Closed. Case Closed. Suspected exploiter is being monitored.
		Girl Child = One (1)	with investigation. Individuals return to country of origin Not Trafficked – Child was out of school for some time.	Child is in school – referred to Social Services for intervention.
2017	Seven (7)	Females (7)	Two (2) adult females and one (1) female child were identified as Trafficked Persons One (1) adult female requested no action be taken She returned to country of origin One (1) adult female provided some	Case Closed Case inconclusive but remains open Case Closed
			information but return to her country of origin. One (1) female child. Further investigation revealed this is not a	Case Closed

			case of Human Trafficking Four (4) females – Not Trafficked- Out of the four (4) not trafficked Persons, One (1) referred to the Police and Social Services for further investigation and action. Three (3) referred to Immigration and Labour Department respectively for regularization of Status	Cases Closed
2018	January 1 st – September 30 th 2018 - Fifty Three (53)	Female fifty two (52) Male One (1)	Five (5) females were Trafficked. Forty seven(47) Referred to Immigration. Not Trafficked. Referred to Immigration	Exploiter arrested and charged awaiting trial - Case remains active. Case Closed . Case Closed .

Source: Trafficking in Persons Secretariat, Ministry of Labour, Immigration and National Security.

Annex C

Ten Leading Causes of Death reported in Antigua & Barbuda 2004–2006 (sex disaggregated data unavailable)

	200)4	200	05 2006		06
CAUSE OF DEATH	Rank	NO.	Rank	NO.	Rank	NO.
Heart Diseases	2	89	1	108	1	90
Malignant Neoplasm	1	103	2	70	2	67
Diabetes Mellitus	3	59	3	57	3	47
Hypertensive Diseases	5	34	4	35	4	42
Accidental & Intentional Injuries	6	30	7	25	6	30
Cerebrovascular Diseases	4	54	5	33	5	41
Diseases of the Respiratory System	9	16	6	30	7	28

Certain Conditions Originating in the Perinatal Period	7	18	N.A.	9	N.A	12
Disease of the Genitourinary System	10	10	10	12	11	13
HIV/AIDS	N.A.	6	N.A.	9	8	18
Other Diseases of the Digestive System	7	18	8	21	8	18

Total number of deaths recorded in 2007 –465	M –239	F - 226
		1 110

Total number of deaths recorded in 2007 -40	NI -239	1' - 220					
CAUSE OF DEATH	RANK	NUMBER					
Malignant Neoplasm	1	94					
Heart Disease	2	92					
Diabetes	3	50					
Cerebrovascular Diseases	4	38					
Accidents and Injuries	5	37					
Diseases of the Respiratory System	6	32					
Hypertension	7	27					
Diseases of the Digestive System	8	22					
Conditions originating in the Perinatal Period	9	19					
Infectious Diseases Including HIV	10	18					
Total number of deaths recorded in 2008 – 529 M – 282 F - 247							

CAUSE OF DEATH	RANK	NUMBER
Heart Diseases	1	112
Malignant Neoplasms	2	92
Diabetes	3	52
Diseases of the respiratory System	4	46
Hypertension	5	41
Accidents and Injuries	6	40
Cerebrovascular Diseases	7	34
Infectious Diseases Including HIV	8	24
Sign, symptoms & Ill-defined conditions	9	22
Diseases of digestive system	10	16

Total number of deaths recorded in 2009 – 500

M –260

F -240

CAUSE OF DEATH	RANK	NUMBER
----------------	------	--------

		MALE	FEMALE
Heart Diseases	1	59	49
Malignant Neoplasm	2	51	39
Diabetes Mellitus	3	26	32
Hypertensive Diseases	4	11	33
Cerebrovascular Diseases	5	16	19
Infectious Diseases & HIV/AIDS	6	23	8
Accidental & Intentional Injuries	7	25	5
Diseases of the Respiratory System	8	14	15
Diseases of the Digestive System	9	10	6
Diseases of the Genitourinary System	10	7	8

Total number of deaths recorded in 2010 – 503

M – 270

F - 233

CAUSE OF DEATH	RANK	NUMBER	
		MALE	FEMALE
Malignant Neoplasm	1	58	58
Heart Diseases	2	34	34
Diabetes Mellitus	3	24	25
Diseases of the Respiratory System	4	26	19
Cerebro-vascular Diseases	5	22	20
Hypertensive Diseases	6	19	22
Infectious Diseases & HIV/AIDS	7	21	13
Accidental & Intentional Injuries	8	24	6
Diseases of the Genitourinary System	9	9	7
Diseases of the Nervous System	10	6	8

Total number of deaths recorded in 2011 – 459

M – 260 F - 199

CAUSE OF DEATH	RANK	NUMBER	
		MALE	FEMALE
Heart Diseases	1	45	40
Malignant Neoplasm	2	54	25

Infectious Diseases & HIV/AIDS	3	32	21
Diabetes Mellitus	4	24	25
Cerebro-vascular Diseases	5	18	20
Diseases of the Respiratory System	6	23	6
Hypertensive Diseases	7	16	11
Accidental & Intentional Injuries	8	10	15
Diseases of the Nervous System	9	5	10
Diseases of the Digestive System	10	10	4

Total number of deaths recorded in 2012 – 493

M – 277

F -216

CAUSE OF DEATH	RANK	NUMBER	
		MALE	FEMALE
Malignant Neoplasm	1	59	44
Heart Diseases	2	50	45
Diabetes Mellitus	3	31	22
Cerebro-vascular Diseases	4	25	13
Hypertensive Diseases	5	16	21
Infectious Diseases & HIV/AIDS	6	19	16
Accidental & Intentional Injuries	7	12	15
Diseases of the Respiratory System	7	21	6
Diseases of the Digestive System	8	13	7
Diseases of the Genitourinary System	9	12	4
Diseases of the Nervous System	10	2	8

Total number of deaths recorded in 2013 = 475

CAUSE OF DEATH	RANK	NUMBER	
		MALE	FEMALE
Malignant Neoplasm	1	61	38
Heart Diseases	2	40	34
Hypertensive Diseases	3	26	25
Diabetes Mellitus	4	19	28

Cerebrovascular Diseases	5	22	16
Diseases of the Respiratory System	6	16	21
Accidents and injuries	7	23	11
Infectious Diseases & HIV/AIDS	8	14	16
Abnormal findings	9	8	5
Diseases of the Digestive System	10	7	4

Total number of deaths recorded in 2014 – 588

CAUSE OF DEATH RANK	NUMBER	NUMBER	
		MALE	FEMALE
Malignant Neoplasm	1	76	57
Heart Diseases	2	60	51
Cerebro-vascular Diseases	3	27	30
Diabetes Mellitus	4	25	20
Hypertensive Diseases	5	20	22
Diseases of the Respiratory System	6	24	15
Infectious Diseases & HIV/AIDS	7	17	19
Accidental & Intentional Injuries	8	25	6
Diseases of the Digestive System	9	11	6
Diseases of the Genitourinary System	10	8	5

Total number of deaths recorded in 2015= 534

CAUSE OF DEATH	RANK	NUMBER	
		MALE	FEMALE
Malignant Neoplasm	1	46	47
Heart Diseases	2	57	25
Diabetes Mellitus	3	28	30
Hypertensive Diseases	4	23	29
Diseases of the Respiratory System	5	25	24
Cerebrovascular Diseases	6	14	26
Accidental & Intentional Injuries	7	20	9

Infectious Diseases & HIV/AIDS	8	15	12
Diseases of the Genitourinary System	9	14	6
Diseases of the Nervous System	10	7	8

Source: The Ministry of Health, Department of Health Information Services and Medical Benefits.

Annex D

Disaggregated data regarding the prevalence of HIV/AIDS

AGE GROUP	2015		2016		2017	
	MALE	FEMALE	MALE	FEMALE	MALE	FEMALE
15 - 19	1	0	0	0	2	5
20 - 24	3	6	1	6	3	3
25 - 29	1	3	2	2	5	5
30 - 34	1	2	2	2	5	1
35- 39	4	5	2	2	2	4
40 - 44	1	0	4	3	1	2
45 - 49	1	1	1	2	3	2
50 - 54	1	5	3	3	1	0
55-59	5	2	5	5	4	1
60+	5	1	2	4	0	1
TOTAL	23	25	23	29	26	24
TOTAL by Years	48		52		50	

Source: The Ministry of Health, AIDS Secretariat.