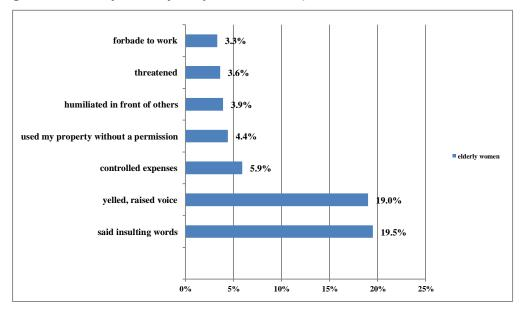
Responses of rural women who suffered action or intended action from their family members, including ex-husband or partners (findings of the Comprehensive Survey of Rural Women)

Tried to protect themselves/stop perpetrator	33%
Sought help from other family members	24%
Left home	20%
Sought help from a front-line district police inspector	18%
Sought help from the neighbours or friends	10%
Sought help from NGOs working in the area of combatting domestic violence	2%
Sought help from the Centre of Social Services for Family, Children and Youth	2%
Sought help from healthcare facilities	2%
Called the hotline	2%
Sought help from a psychologist	1%
Other action	2%
Did nothing	25%

Annex 2

Share of the elderly women who suffered domestic violence, breakdown by the type of violence (findings of the survey "Elderly People in Ukraine")

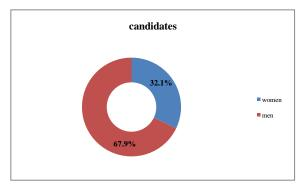


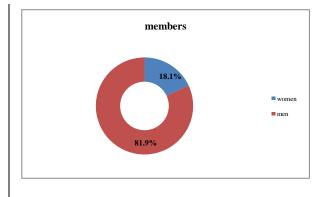
Attitudes of the rural women to the opportunity to receive information about the activities to combat domestic violence and the respective service providers, % (findings of the survey "Elderly People in Ukraine")

Information about the activities to combat domestic violence		
Need this information	24.9%	
Don't need this information	45.0%	
Hard to say	30.1%	
Information about service providers to the survivors of violence		
Need this information	24.1%	
Don't need this information	72.5%	
Hard to say	3.4%	

Annex 4

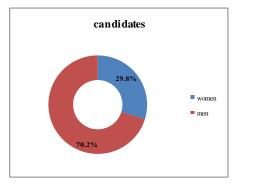
Women's representation in city councils after 2015 local elections (findings of gender monitoring by the Committee of Voters of Ukraine)

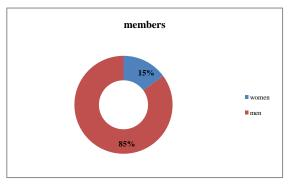




Annex 5

Women's representation in regional (oblast) councils after 2015 local elections (findings of gender monitoring by the Committee of Voters of Ukraine)



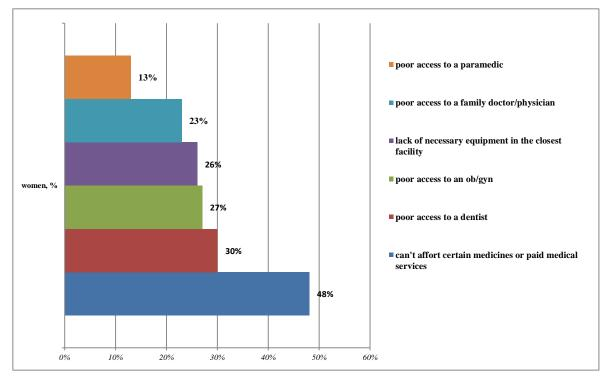


Age when abortion was made		
35-49	20.2%	
25-34	15.4%	
20-24	9.4%	
<20	14.7%	
Consecutive number of pregnancy		
Fifth and subsequent	33.1%	
Fourth	35.1%	
Third	26.1%	
Second	12.2%	
Firth	5.2%	
Location		
Rural	7.5%	
Urban	16.3%	

Share of pregnancies stopped by abortions (Multi Indicator Cluster Survey (MICS), 2012), %

Annex 7

Responses of rural women about the most critical problems of healthcare (findings of the Comprehensive Survey of Rural Women)



Responses of rural women about the working hours per week (findings of the Comprehensive Survey of Rural Women)

