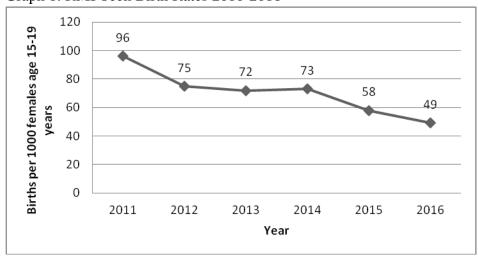
Republic of the Marshall Islands

REPLY TO LIST OF ISSUES CEDAW

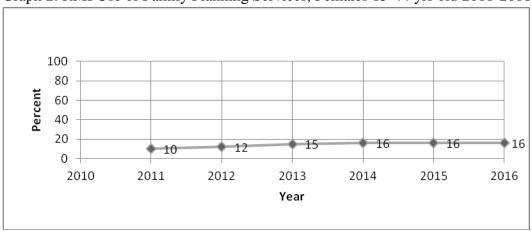
Appendix

Issue 12

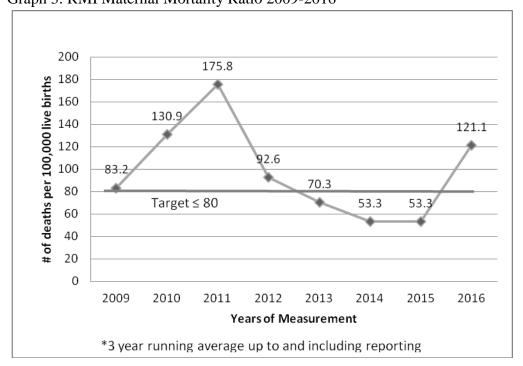
Graph 1: RMI Teen Birth Rates 2010-2016



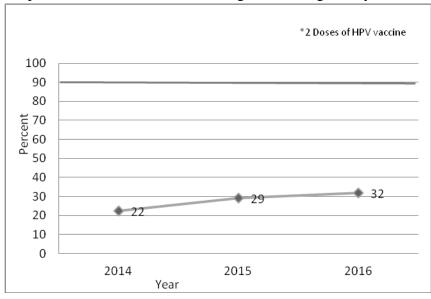
Graph 2: RMI Use of Family Planning Services, Females 15-44 yrs old 2011-2016



Issue 15
Graph 3: RMI Maternal Mortality Ratio 2009-2016*



Graph 4: RMI HPV Vaccine Coverage of Girls aged 13 years 2014-2016*



Issue 16

Graph 5: Percentage of RMI Births Attended by Skilled Personnel, 2011-2016

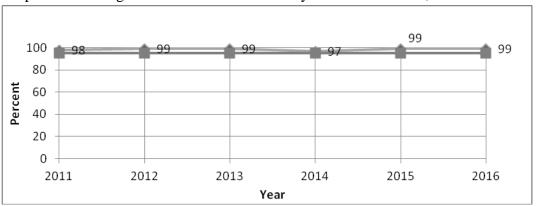


Table 1: RMI HIV/STI vs. Women statistics 2016

STI	% of Women Tested Positive	# of Women Tested Positive
Syphilis	1%	7 of 947 pregnant women tested
Gonorrhea	Not available	no testing done in 2016
Chlamydia	Not available	no testing done in 2016
Hepatitis B	3%	26 of 947 pregnant women tested